KS2 FIRE SAFETY WORKBOOK



This workbook belongs to:





- >>> Page 2: Our Fire Stations
- >>> Pages 3 to 5: Stay Fire Safe
- >>> Pages 6 to 8: Smoke Alarm Quiz
- >>> Pages 9 to 10: Escape Plans: Where Shall We Go?
- >>> Page 11: My Escape Plan
- >>> Page 12: Smoke Alarms: My Weekly Test Calendar
- >>> Pages 13 to 14: In the event of a fire!
- >>> Page 15: Calling 999 In an Emergency
- >>> Page 16: A Firefighters Fire Kit
- >>> Page 17: Activity Answers
- >>> Page 18: Certificate
- >>> Page 19: RBFRS Initiatives

Note: this symbol indicates that the activity is supported by the

online KS2 Fire Safety Presentation

Welcome to Blue Watch

Meet Franky and the rest of his crew. Blue Watch will be with you through the different activities and be there to remind you of some of the important safety messages along the way.

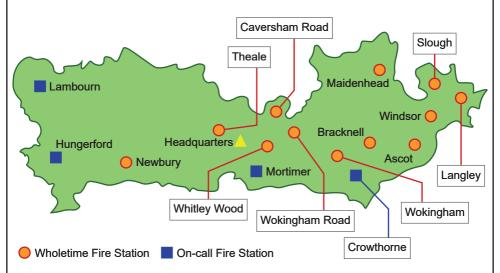




WWW.STAYWISE.CO.UK

Our Fire Stations

ROYAL BERKSHIRE



In the county of Berkshire there are 16 fire stations, this includes 12 wholetime fire stations and 4 on-call (retained) fire stations.

A wholetime fire station is crewed by firefighters 24 hours a day, 365 days a year, ranging from Lambourn and Hungerford in the west to Langley and Slough in the east.

Wholetime firefighters work on a Watch, in four day shifts. This involves working two days, from 9am until 6pm, two nights, from 6pm until 9am the next morning, and then four days off.

In Berkshire we have four wholetime Watches - Red, White, Blue and Green Watch, which rotate round over an 8 day period, to provide cover throughout the year.

An on-call (retained) fire station is crewed by firefighters who live and may also work an additional job, in the local community. On-call firefighters will carry a pager when on-duty and always be ready to respond, should their be an emergency.

Do you know which fire station is closest to where you live?








Please take your time and consider whether you feel each item has the potential to cause an unwanted fire or whether it could help in the event of a fire. Next to each image, please use the space to capture, in writing, how you believe a fire may start or how the item could possibly help?

>>> Can aerosol cans, mirrors and the sun...

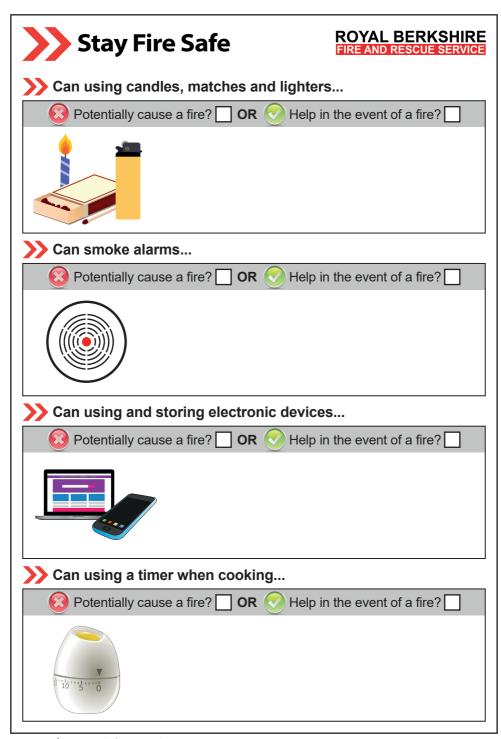


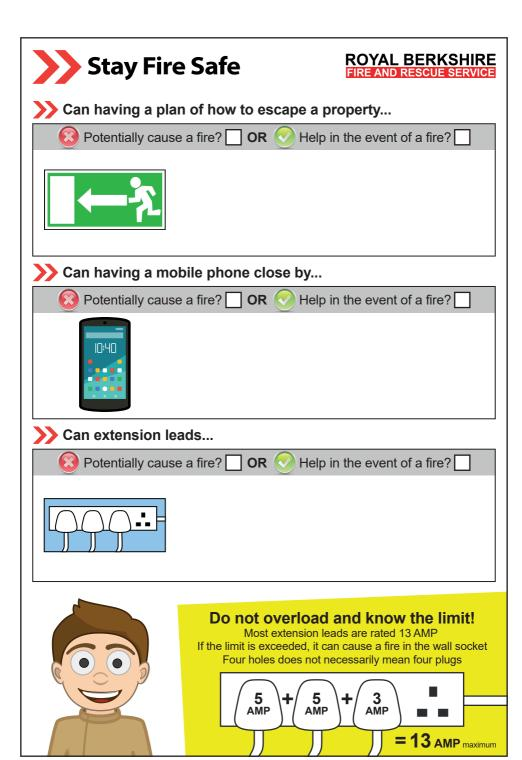
Can cooking in the kitchen...



Can following a night time routine, including turning off non-essential electrical items, shutting doors and keeping spare keys nearby...











ACTIVITY

Below you will find twelve questions all about smoke alarms.

multiply choice answer	•	stion from one of the
Can you tell me wh The flames (heat The smoke from Any loud noises of	the fire	esigned to detect?
alarms fitted in our To tell us that toa To tell us that the To tell us there is time to escape th Can you tell me the alarm, linked smok	st is burnt dinner i <mark>s ready</mark> a fire in our home and g	give us plenty of stand-alone smoke ed smoke alarms?
Stand-alone smoke alarms	Linked smoke alarms	Integrated smoke alarms
These smoke alarms are powered by the main electrical supply to the house but will have a backup battery	These smoke alarms work all by themselves and have a battery fitted	When one smoke alarm detects smoke from a fire, all the smoke alarms in the house will active





>>>	Question 4. Can you tell me how may smoke alarms we should have in our home? At least one smoke alarm per household At least one smoke alarm per floor of our home A smoke alarm for every room in our home
>>>	Question 5. Can you tell me the best place for a smoke alarm to be positioned? On the wall
	On a sideboard or shelf On the ceiling
<i>>></i>	Question 6. Can you tell me how often we should test our smoke alarms? Once a week Once a month Once a year
>>	Question 7. Can you tell me how we test our smoke alarms? A smoke alarm is designed to test itself Press the button on the smoke alarm Have a specialist smoke alarm tester visit the house
>>>	Question 8. There are specialist smoke alarms available for those with sight and/or hearing loss? True False





>>>	Question 9. Can you tell me what may cause a smoke alarm to activate other than a fire? Please select one option from the list below - Cold weather Dust and/or cobwebs Steam from the shower ALL of the answers listed Cooking incidents, such as burnt toast
>>>	Question 10. A smoke alarm will sometimes make a quieter, chirping noise, which is very different to the loud warning sound a smoke alarm will make to give us plenty of warning that we need to get ourselves to a place of safety. Can you tell me what may cause a smoke alarm to chirp?
	Please select one option from the list below - Dust and/or cobwebs Cold weather The batteries may need replacing ALL of the answers listed The smoke alarm unit itself may need replacing
>>	Question 11. Can you tell me how often we should replace stand-alone smoke alarms? Every 10 years Every 20 years Every 30 years
>>>	Question 12. Can you tell me how often should we replace the batteries in our smoke alarms? Please select one option from the list below - Modern stand-alone smoke alarms have a 10 year fitted battery Older stand-alone smoke alarms and integrated smoke alarms will need the batteries replaced every few years BOTH answers listed above







Below you will find three questions of different possible scenerios. Please take your time and work out for each person the quickest and safest way out of the property.

Draw a line from each persons star to the nearest exit on the bird's eye view of the house.

Example Escape Plan



Question One

George is in the **LIVING ROOM** watching TV, when the smoke alarm activates. George can see smoke coming from upstairs. To exit the house safely, which route would be the quickest way out of the house for George to take?

George: Blue Star

Question Two

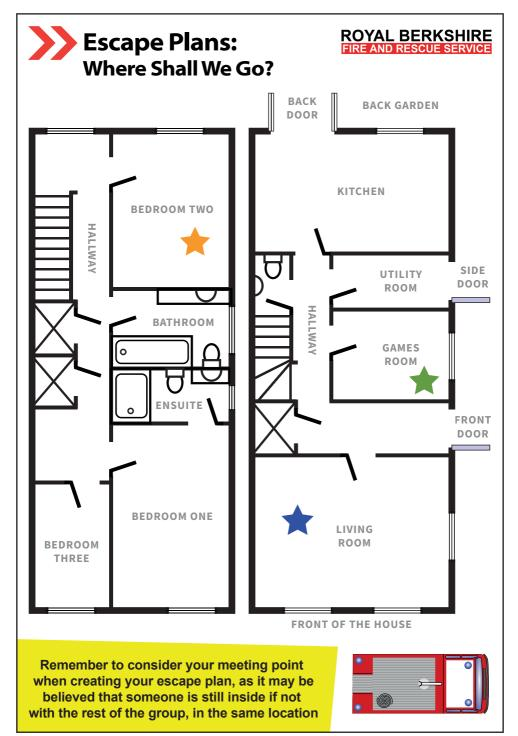
Charlie is in the **GAMES ROOM**, when he hears the smoke alarm activate. Making his way into the hallway, Charlie can see smoke gathering near the front of the house. Which route would be the quickest and safest way for Charlie to make his way outside?

Charlie: Green Star

Question Three

Gracie is in her **BEDROOM** (**TWO**) getting ready for school, when the smoke alarm activates. Someone is calling to Gracie to leave the house, as a small fire has started in the kitchen. Which route would be the quickest and safest route out of the house for Gracie to take?

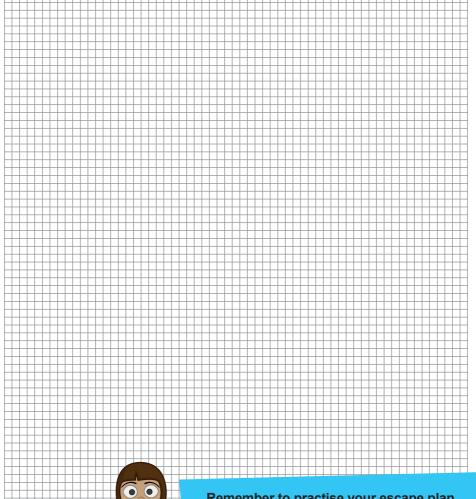
Gracie: Orange Star







Please use the grid below to create a bird's eye view of your home and an escape plan of your own, enabling you the opportunity to look for the best routes out of the property. Please complete this activity with the support of your family.



Remember to practise your escape plan with everyone at home and why not put it on display and share it with visitors when they come and stay



Please use the calendar below to remind yourself each week that the smoke alarms in your home need testing.

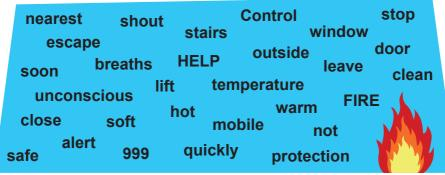


MONTH	WEEK 1	WEEK 2	WEEK 3	WEEK 4	WEEK 5
April 2021	Date: 6th	Date:	Date: 20th	Date: 27th	Date:
	Date:	Date:	Date:	Date:	Date:
	Date:	Date:	Date:	Date:	Date:
	Date:	Date:	Date:	Date:	Date:
	Date:	Date:	Date:	Date:	Date:
	Date:	Date:	Date:	Date:	Date:
	Date:	Date:	Date:	Date:	Date:
	Date:	Date:	Date:	Date:	Date:
	Date:	Date:	Date:	Date:	Date:
	Date:	Date:	Date:	Date:	Date:
	Date:	Date:	Date:	Date:	Date:
	Date:	Date:	Date:	Date:	Date:
	Date:	Date:	Date:	Date:	Date:





It is essential that we are prepared in an emergency. To know what to do in the event of a fire, please fill in the missing words to complete each sentence.



Note: each word can only be used once

Section 1: In the event of a fire	
 Smoke alarms are our first line of you to the fire and even wake you during the night if you bed, giving you time to make your way outside the properties. 	are asleep in
If alerted to a fire, make your way to the but safely, using your escape plan as a guide.	exit, quickly
 Once outside, call and do not go back inside the μ for anything. 	property
 Always attempt to use a exit out of the property front door - never climb out of a, unless it is necessary or on the ground floor - always remember to ledown, closer to the ground. 	s absolutely
 If you have a phone to hand, please take it call the emergency services but please any of belongings behind. 	•
 If exiting a property where you would normally use a remember to use the in the event of a fire. 	-



Section 2: If woken at night...


hand to feel if the door handle is or to touch.
If the door handle feels a normal, open the door a fraction to check for fire and smoke before exiting the room.
 If smoke is gathering, keeping low below the smoke line, on your hands and knees if necessary, as 3 or 4 of smoke can knock us
 Call to others in the property to alert them to the fire, as loud as you can,!
 Make your way to the nearest exit, but safely, using your plan as a guide.
 Once, call 999 and do go back inside the property for anything.
Continue 2: If you had to accome the property potally you can you
Section 3: If unable to escape the property safely, you can use a 'safe room' - this is what you should do
a 'safe room' - this is what you should do
 a 'safe room' - this is what you should do Get everyone into one room and the behind you. Put something along the bottom of the door to the
 a 'safe room' - this is what you should do Get everyone into one room and the behind you. Put something along the bottom of the door to the smoke from entering the room.
 a 'safe room' - this is what you should do Get everyone into one room and the behind you. Put something along the bottom of the door to the smoke from entering the room. Call 999 as as it is safe to do so. Go to the window and open it to provide a source of air



In an emergency we may need to call for help from the emergency services, by calling 999. If you experience an incident at home, it is really important to know your postcode and house number, so you can tell the Operator where you are.

If you are unsure of your location, do not worry, it is important to explain to the Operator what is going on around you and if outside, any landmarks that may be visable. This way, the Operator can send the right resources to help you.

Please use the boxes below to write down your postcode and house number, helping you to learn what they both are in case of an emergency. Colour in the picture and why not put it on display.





A firefighters fire kit is an essential part of their personal protective equipment or PPE. It is designed to keep them safe when working in different environments. Please take the time to work out the seven anagrams below and from the answers, label the different pieces of the firefighters fire kit.

otsob erlfecivet irsspt eelthm egigsgln ntiuc hroct solveg

>>> Activity Answers

ROYAL BERKSHIRE FIRE AND RESCUE SERVICE

>>> Stay Fire Safe

- Aerosol cans, mirrors and the sun can potentially cause a fire
- Cooking in the kitchen can potentially cause a fire
- Following a night time routine, including turning off non-essential electrical items, shutting doors and keeping spare keys nearby can help in the event of a fire
- Using candles, matches and lighters can potentially cause a fire
- Smoke alarms can **help** in the event of a fire
- Using and storing electronic devices can potentially cause a fire
- Using a timer when cooking can **help** in the event of a fire
- Having a plan of how to escape a property can **help** in the event of a fire
- Having a mobile phone close by can help in the event of a fire
- Extension leads can potentially cause a fire

>> Smoke Alarm Quiz

Q1: The smoke from the fire

Q2: To tell us there is a fire in our home and give us plenty of time to escape the property

Q3:Stand-alone smoke alarms work all by themselves and have a battery fitted

Linked smoke alarms work when one alarm detects smoke from a fire, all the smoke alarms in the house will activate

Intergrated smoke alarms are powered by the main electrical supply to the house but will have a backup battery

Q4: At least one smoke alarm per floor of our home

Q5: On the ceiling **Q6**: Once a week

Q7: Press the button on the smoke alarm

Q8: True

Q9: All of the answers listed

Q10: All of the answers listed

Q11: Every 10 years Q12: Both answers listed

>>> Escape Plans Where Shall We Go?

Q1: George's nearest exit is the front door - as this is clear of fire and smoke, he should use this main exit out of the house to safety

Q2: As Charlie can see smoke near the front of the house, he would need to use an alternative route outside, either through the **utility room** or via the kitchen and out the **back door**

Q3: Gracie would need to make her way from the bedroom, down the stairs and out the **front door**, away from the kitchen, to her meeting point

>> In the event of a fire!

S1: protection, nearest, 999, safe, window, mobile, leave, lift, stairs

S2: warm, hot, temperature, breaths, unconcious, shout, FIRE, quickly, escape, outside, not

S3: close, door, soft, stop, soon, clean, alert, HELP, Control

>> A Firefighters Fire Kit

- 1: erlfecivet irsspt = reflective strips
- 2: hroct = torch
- 3: eelthm = helmet
- 4: ntiuc = tunic
- 5: solveg = gloves
- 6: otsob = boots
- 7: egigsgln = leggings



Congratulations!

Name:

You pa<mark>rticipated</mark> in the

Royal Berkshire Fire and Rescue Service

KS2 Virtual Fire Safety Experience

on:

You are now fire safe aware!



Thank you for taking part and please keep yourselves safe



A Safe and Well Visit is a **free** service that RBFRS provide to any eligible residents across Berkshire. Safe and Well Visits are tailored to individual needs relating to health and wellbeing, as well as fire risk reduction. A Safe and Well Visit will take place in the home and can be arranged at a convenient time and if requested, with the support of a career or family member. During the visit, we will ask a series of fire risk assessment questions and look to identify any potential hazards around the home. We will check that there are working smoke alarms in the home and where appropriate, fit free ten-year smoke alarms. We will also provide fire safety advice and if required, signpost to partner agencies that potentially could support any additional health or wellbeing needs.

To see whether anyone in your home, a family member, friend or neighbour would be eligiable for a free Safe and Well Visit, please visit: rbfrs.co.uk/your-safety/safety-at-home



FireSafe is a programme designed for young people who have either displayed signs of firesetting behaviour or have an unhealthy interest in fire. All sessions are tailored to the young persons individual needs through a series of meetings. The aim of the programme is to make young people aware of the consequences of fire and the potential impact of their behaviour through discussion, giving them the opportunity to explore the reasons for their firesetting behaviour and/or interest in fire and other, more positive ways of dealing with different situations.

For more information about the programme or to make a referal, please visit: rbfrs.co.uk/your-safety/children-and-young-people

Royal Berkshire Fire and Rescue Service would like to sincerely thank East Sussex Fire and Rescue Service for the use of their character images within this workbook